
# Stitch Patterns

With this sewing machine, you can produce exquisite nandicraft works using its wide variety of sewing patterns.



### 4-Thread Overlock

together knitted fabrics.



3-Thread Rolled Hem

The fabric edge is rolled, then covered with



Uses 2 needles and 4 threads to securely sew



3-Thread Narrow Overlock

The fabric edge is rolled, then sewn with very narrow overlocking.



3-Thread Overlock

This basic stitch of sergers prevents fabric from fraying.



Uses 3-thread rolled hemming and the differential feed on stretch fabrics to create richly designed articles.



2-Thread Overcast

Simply sew fabric edges with 2 threads to prevent fraying.



3-Thread Flatlock

Use this stitch as an accent on clothes, interior items and accessories.

## **Optional Attachmets**



Blind Stitch Presser Foot

Part No.40267374



Curved Beading Presser Foot

Part No.40149059



Universal Blind Stitch Presser Foot Elasticator Presser Foot

Part No.40149058



Piping Presser Foot

Part No.40138103



Part No.40267375



Gathering Presser Foot

Part No.40138121



Cording Presser Foot





Tractor Presser Foot

Part No.40267377



Beading Presser Foot

Part No.40138106



Clear Presser Foot

Part No.40267376





Wide Table | Part No.40266709



2-11-1, TSURUMAKI, TAMA-SHI, TOKYO 206-8551, JAPAN https://www.juki.co.jp

JUKI ECO PRODUCTS This is an eco-friendly product which complies JUKI ECO PRODUCTS standards for protecting the environm



●The sewing machine complies with the "JUKI Group Green Procurement Guidelines on the use of hazardous substances, which is stricter than other restrictions, such as those of the RoHS Directive.

For details of JUKI PRODUCTS, refer to: https://www.juki.co.jp/eco\_e/index.html

\*The RoHS Directive is an EU Directive limiting the use of 6 hazardous substances (lead, hexavalent chromium, mercury, cadmium, PBB and PBDE) in electrical and electronic equipment. The Juki Green Procurement Guideline is the voluntarily established criteria to eliminate not only the aforementioned six substances, but also other ones which also adversely affect the environment.



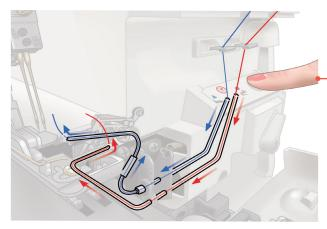




# Newly enhanced, user-friendly serger that achieves the ideal of sewing.


### Easy and fast threading!

## Easy Threader (Upper/lower looper threads)





Using the easy threader feature, easily thread the machine from the threading hole to the looper with the power of a strong whoosh of air sent from the electric motor. This amazing function makes it fast and easy when threading the upper and lower



### **Automatic Needle Threader** (Right/left needle threads)

Even for the needle thread, sewing machine users may want quick threading! With the automatic needle threader, threading is a breeze!

Inner curves of the material can be sewn beautifully

### **Curve Foot**

The distance between the knife and the needle is 9.95 mm, that is the industry's smallest level of the knife-to-needle distance. With the supplied curve foot, you can handle the curved portions of the material smoothly and produce beautifully finished seams.



# **MO-2800**

Dimensions 350(W) x310(D) x 340(H)mm Weight(Machine Only) 10.0kg

Provided with the foot controller, knee lifting lever and soft cover.



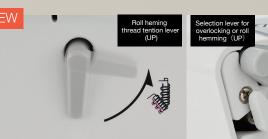
You can watch the operation support video

### Other Features

- Adjustable presser foot pressure
- Option to deactivate upper knife
- •Safety feature preventing operation when the presser foot is upper position or the cover is
- •Thread trimming blade for easy thread cutting



height, the usability of the work space improved



### Easy Roll Hemming

JUKI

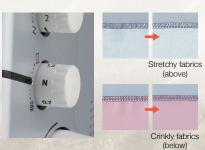
MO-2800 Easy Threade

Thread tension that is suitable for roll hemming can be obtained only by lifting the roll hemming thread tension lever. Simply raise the selection lever for overlock or roll hemming and set the cutting width adjusting dial to 2.5 to 3.5 allow the sewing machine to perform roll hemming.



### Magnet Needle Tray

This tray is useful as a place to temporarily put a needle when changing over the sewing method from the 2-needle sewing to 1-needle sewing, or when changing the needle. (Two locations; on the right and left sides of the machine head)



### Adjustable Differential Feed

Even with easily stretched fabrics such as knits and georgette, create beautifully sewn finishes by adjusting the differential feed. Adjustments can even be made while sewing.



### Waste Collector

Provided as a standard accessory, the waste collector catches cut-off fabric and is useful for keeping the area tidy.



This sewing machine is provided with the patented

thread and fabric curling during overcasting.



### TWA (Tweak Width Adjustment) Multi-Purpose Foot

Since the standard presser foot has a hole for attaching a tape, the sewing machine is able to sew the material while inserting the stay tape.



### Knee Lifting Lever

The presser foot can be moved up and down without using your hands. The presser foot can be lifted to 6 mm at the maximum to ensure easy placement and removal of the material.

\*The maximum height of the presser foot with the hand lifter is 8 mm.



### **Quiet Operation**

The sound reducing design minimizes the operating noise and the unit sews with less vibration.



Switch to 2-thread sewing simply by pushing the

### 2-/3-Thread Conversion

2-/3-thread changeover attachment to the left, TWA mechanism. making this operation even easier. With the TWA, it is possible to easily correct an excess